ESG in emerging market debt: A look at human capital



August 2023

Introduction

As investors in sovereign fixed income, we are naturally interested in factors that impact the long-term growth potential of EM countries, including human capital.

In this paper we take a closer look at what human capital is, why it matters and the ways in which government policymakers can best utilise the stock of available human capital.

What is human capital?

Using the World Bank definition, human capital refers to the health, knowledge and skills that people accumulate over their lives.¹ Human capital allows individuals, as well as nations, to be more productive and to realise economic potential. Beyond its impact on poverty reduction, human capital is associated with higher income per capita for sovereigns and greater cohesion in societies.

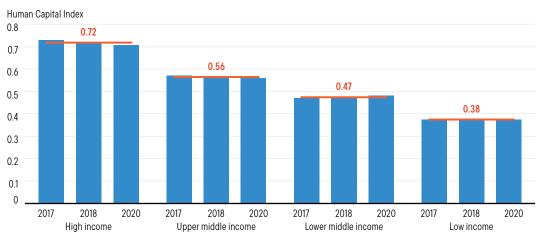
The World Bank Human Capital Index (HCI)² has been a helpful tool in facilitating our assessment of the quality of human capital for the countries in emerging markets that we invest in and is therefore referenced frequently in this paper. In principle, the HCl quantifies the future productivity potential of a country's workforce based on the present level of education and health of its children. The HCl methodology is based on the premise that for children to grow up and become economically productive members of society, she needs to 1) survive, 2) be healthy, and 3) receive a good quality education. As a result, nations that invest in evidence-based health and education initiatives are likely to reap long-term productivity gains.³

Why does human capital matter to us as sovereign investors?

Aside from the obvious societal benefits of increased health and education, human capital is also associated with higher sovereign growth and increased income per capita. Lower-income countries with greater human capital have been shown to ultimately grow faster than comparable countries with weaker levels of human capital. Variation in economic growth across countries is strongly related to the quality of educational outcomes, as measured by the cognitive skill of a population.⁴ Research examining the channel through which human capital and growth are related concludes that the transmission is through an increase in labour force productivity. Specifically, better-skilled people are more productive in performing tasks and in utilising technology and innovating. It is certainly intuitive that a



Exhibit 1: Human Capital Index by Income Group As of August 2023



Sources: World Bank, FT Fixed Income Research.

better-educated, healthier workforce is a more productive workforce, and this aligns with our experience assessing the business climate across emerging markets. Ultimately this is relevant to us because higher growth, all other things being equal, improves a sovereign's ability to sustain debt.

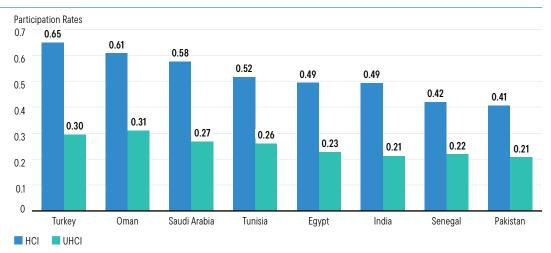
Human capital is also associated with reduced income inequality and lower crime. Income inequality is a relevant consideration at the sovereign investment level given the extent to which political risk drives emerging market spreads.⁵ In some cases, large fluctuations in income inequality and/or significant changes in poverty rates have been precursors to political regime change with knock-on ramifications for sovereign borrowing costs. A memorable example is the dramatic 2019 presidential election outcome in Argentina, which followed a sharp rise in poverty rates in the country.⁶ Hence, for policymakers, investing in human capital not only pays direct benefits but may also indirectly serve to increase political stability over the long term.

Realising the potential of human capital

The ability of a country to realise the productive capacity of its labour force will hinge on two factors: whether labour force participants ultimately get employed and, also importantly, whether they are employed in jobs that fully utilise their skills. Our fundamental investment process examines how broader policies and features of a sovereign work to either help or hinder the "utilisation" of human capital.⁷ For example, we look at the extent to which macro-economic and regulatory settings create a prosperous private-sector business environment with adequate employment opportunities.

One factor that has a major impact on the extent to which a country utilises its human capital is the degree to which women are participating in the labour force, something we track for countries we invest in. It is intuitive that output for countries with low female labour-force participation will be lower than for comparable countries with more women in the workforce, by the pure mathematics of individuals working times marginal output. This dynamic was observed in a 2020 paper by the World Bank that produced a utilisation-adjusted HCI (UHCI).⁸ The UHCI is an extension of the HCI, in that it measures the future productivity of a country considering the extent of human capital and the extent to which human capital is currently utilised. In the UHCI, countries with very low levels of female labour-force participation stood out as having low levels of human-capital utilisation. The UHCI also showed that female human capital is persistently underutilised relative to male human capital globally.

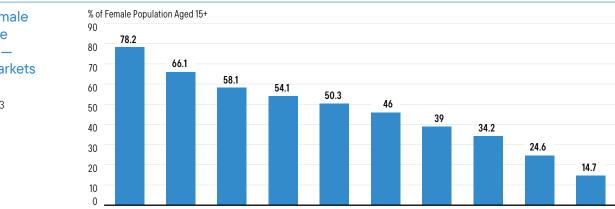
Exhibit 2: HCI Versus UHCI for Countries with Low Female Labour-Participation Rates As of August 2023



Sources: World Bank, FT Fixed Income Research.

ESG sovereign engagement in action: Jordan—on better utilising female human capital

In April 2023, the Franklin Emerging Market Debt Opportunities (EMDO) team communicated with the Jordanian Ministry of Finance and engaged on government reforms designed to increase female economic participation. Jordan stands out as a country with a high level of female human capital relative to peers, but despite this, has an exceptionally low level of female labour-force participation. While cultural and social norms play a role in this, there are also practical factors that have hindered women's ability to participate in the workforce. It was encouraging during our engagement that government representatives were familiar with diagnostic work around the reasons for low female participation. These included a lack of affordable and safe transportation, safety concerns in the workplace and availability of affordable childcare. We see evidence that the government is working to improve conditions for women at work, including by introducing, and now enforcing, specific labour laws designed to increase the provision of childcare in workplaces.⁹ Following World Bank assistance on the topic, the Jordanian government has increased sexual-harassment prevention regulation within the workforce and also increased punishments for offenders and their employers. Future engagement goals include encouraging the government to publicise a specific and suitably ambitious target for female labour participation.



Zambia

Source: World Bank, International Labour Organization. "ILO Modelled Estimates and Projections database (ILOEST)" ILOSTAT. ilostat.ilo.org/data. Data current as of 2022.

Philippines

Gabon

Turkey

Pakistan

Jordan

Bulgaria

Exhibit 3: Female Labour-Force Participation— Emerging Markets Subset As of August 2023

Mozambique

Peru

Armenia

Case study: Vietnam—high human capital associated with foreign direct investment (FDI) and improved stock of external savings

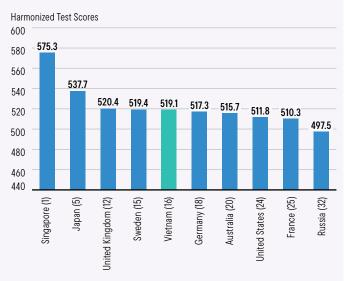
Within our emerging market investment universe, Vietnam stands out as having human-capital levels that far exceed its lower-middle-income peers. The educational attainment of children in Vietnam is truly exceptional and is comparable with those in high-income developed market nations.¹⁰ The component of the HCI that measures "harmonised test scores" amongst children shows Vietnam outperforming Australia, France, Germany and Switzerland.

Importantly, the education system in Vietnam is also relatively equitable, meaning children from poorer parts of the country also perform well by global standards.¹¹ It is beyond the scope of this paper to delve deeply into the reasons for this performance, but the system by which the government incentivises and holds teachers accountable in Vietnam is consistently cited as a driver of such performance. Teachers are assessed regularly and teachers who take roles in less popular rural postings are paid more. The system differs from that seen in many other developing countries, where education systems have been designed to serve a small, elite segment of the population and where a lack of appropriate management of teachers can lead to high rates of absenteeism and low-quality outcomes.

Vietnam's well-educated, low-cost workforce is paying dividends in the form of FDI that exceeds the average for countries at a similar income level. FDI, in turn, has allowed the country to grow its export base, access a stable source of external financing, build external buffers, and increase its resiliency to economic shocks. Strong external liquidity has been a source of ratings upgrade momentum for Vietnam and has contributed to a significant reduction in sovereign borrowing costs, relative to similar income peers. Moreover, this positive trajectory is reflected in a changing employment landscape for the country. Since 2013, the share of Vietnam's employment in low-skill jobs has steadily fallen, while medium-skill and high-skill jobs have increased. Vietnam now has a tremendous opportunity to better utilise its human capital and increase per-capita income by encouraging more growth in sectors that provide high-skilled employment opportunities.

Exhibit 4: Vietnam Stands Out in Educational Attainment

As of August 2023



Sources: World Bank, FT Fixed Income Research.

Case study: Nigeria-weak human capital contributes to low growth

According to the World Bank HCl, Nigeria ranks lowest among lower middle-income countries and ranks well below the Sub-Saharian Africa (SSA) region's average with an HCl of 0.36. According to the HCl methodology, Nigerian children born today will be only 36% as productive when they grow up as they could be if they enjoyed complete education and full health.¹²

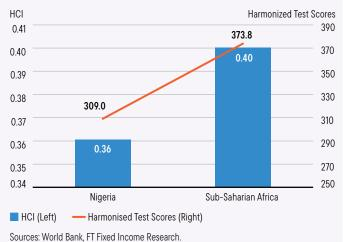
Despite Nigeria's longstanding commitment to universal basic education, the country faces a daunting challenge with one of the highest numbers of out-of-school children globally. Children in Nigeria are expected to complete 10.2 years of education by age 18, which is above the regional average. However, because they learn relatively little, their years in school are the equivalent of just 4.2 years, meaning six years are lost due to the poor quality of the education. One reason for this is the financing of public education, where states are mandated to partly fund primary education without sufficient oversight, leading to consistent underspending on education in the country.

Nigeria also compares poorly when it comes to health, with only 66% of 15-year-olds surviving beyond age 60. Twelve out of 100 children in the country don't make it past five years. A lack of social protection can also necessitate the adoption of dangerous coping strategies, including reducing education and scaling back food consumption, which have further negative long-term impacts on human capital. There is evidence that weak human capital has had a significant long-term impact on economic growth in Nigeria and has also contributed to high poverty levels. Growth levels in Nigeria have consistently lagged those in SSA, with the 10-year annual average nearly 1% lower. Sluggish growth has contributed to downward pressure on Nigeria's credit rating and higher sovereign borrowing costs as a result.

Nigeria has over 220 million inhabitants. It's the seventh-largest country in the world by population and is set to become the third largest by 2050. This demographic trajectory presents Nigeria with a tremendous opportunity to increase its economic competitiveness. Investing in health and education is crucial for Nigeria to enhance human capital, create better opportunities for its citizens.¹³ A better business environment, underpinned by a large, healthy and well-educated labour force, could boost economic growth and ultimately increase the debt-carrying capacity of the country.

Exhibit 5: Nigeria's HCI Ranks Well Below the Sub-Saharian Africa Region

As of August 2023



Human capital: an investment in the future

There are many heartening examples of what a targeted government commitment and investment in human capital can deliver. In recent years, a major commitment by the Rwandan government to reduce childhood stunting has yielded significant health dividends, thanks in part to a World Bank-designed programme. Across the globe, Albania's launch of a National Education Strategy back in 2004 prompted one of the biggest improvements in child-learning outcomes, with harmonised test scores increasing markedly from 2009 to now.¹⁴

Governments today have a choice to invest in their populations and pave the way for a brighter economic future. Health, education and gender policy play a critical role in improving citizens' quality of life, enhancing economic competitiveness and boosting future growth. Reform priorities vary by country, and we strongly encourage governments to engage with credible multilateral institutions for evidence-based policy advice. Prudent economic policymaking allows sovereigns the fiscal space to invest in quality education and vocational training, to address barriers to women's economic participation and to improve health outcomes for children.

Contributors



Nicholas Hardingham, CFA Portfolio Manager Franklin Templeton Fixed Income



Stephanie Ouwendijk, CFA Portfolio Manager, Research Analyst Franklin Templeton Fixed Income



Robert Nelson, CFA Portfolio Manager, Research Analyst Franklin Templeton Fixed Income



Joanna Woods, CFA Portfolio Manager, Research Analyst Franklin Templeton Fixed Income



Carlos Ortiz Research Analyst Franklin Templeton Fixed Income



Jamie Altmann Research Analyst Franklin Templeton Fixed Income

Endnotes

- 1. Source: World Bank, The Human Capital Project.
- 2. The Human Capital Index (HCI) measures the amount of human capital that children born today can expect to attain by age 18, given the risks of poor health and poor education that prevail in the country where they live.
- 3. Source: Barro, Robert J. "Economic Growth in a Cross Section of Countries". The Quarterly Journal of Economics, Vol. 106, No. 2. (May 1991), pp. 407–443. Education is used here as a proxy measure for human capital.
- Source: Égert, B., C. de la Maisonneuve and D. Turner (2022). "A new macroeconomic measure of human capital exploiting PISA and PIAAC: Linking education policies to productivity", OECD Economics Department Working Papers, No. 1709, OECD Publishing, Paris, https://doi.org/10.1787/a1046e2e-en.
- Source: Lee, J.-W., and Lee, H. "Income inequality, human capital accumulation, and economic growth: Evidence from a panel of Asian economies". ADBI Working Paper 810. Asian Development Bank Institute, 2018.
- 6. Source: Reuters, "Argentina's Peronists sweep back into power as Macri ousted", October 2019.
- 7. Source: Pennings, S. "The Utilization-adjusted Human Capital Index (UHCI)". World Bank Development Economics, Development Research Group, Policy Research Working Paper 9375, 2020.
- 8. Source: World Bank, The Human Capital Index 2020 Update: Human Capital in the Time of COVID-19, 2020.
- 9. Source: International Labour Organization, The Ministry of Labour and SADAQA consolidate cooperation towards a more ambitious agenda on childcare in Jordan, 2017.
- 10. Source: Green, D and Boyden, J. "What Can Vietnam's excellent schools teach us about education quality and equality". Oxfam, October 2013.
- 11. Source: Yang, J and Tran, ATB. "Connecting Vietnam's youth to high-skilled jobs: What does it take?" World Bank. 2022. Note: low, medium, and high skill jobs as defined by the International Labour Organization.
- 12. Source: The World Bank, "Deep Structural Reforms Guided by Evidence Are Urgently Needed to Lift Millions of Nigerians Out of Poverty, says new World Bank Report", March 2022.
- 13. Source: Keji, S.A. Human capital and economic growth in Nigeria. Futur Bus J 7, 49 (2021). https://doi.org/10.1186/s43093-021-00095-4.
- 14. Source: The World Bank, "Amid the Pandemic, Human Capital Gains in Albania can be Sustained by Expanded and Better Targeted Investment in Education, and Health Care", September 2020.

WHAT ARE THE RISKS?

All investments involve risks, including possible loss of principal.

Fixed income securities involve interest rate, credit, inflation and reinvestment risks, and possible loss of principal. As interest rates rise, the value of fixed income securities falls.

Growth stock prices may fall dramatically if the company fails to meet projections of earnings or revenue; their prices may be more volatile than other securities, particularly over the short term.

Special risks are associated with investing in **foreign securities**, including risks associated with political and economic developments, trading practices, availability of information, limited markets and currency exchange rate fluctuations and policies; investments in emerging markets involve heightened risks related to the same factors. Sovereign debt securities are subject to various risks in addition to those relating to debt securities and foreign securities generally, including, but not limited to, the risk that a governmental entity may be unwilling or unable to pay interest and repay principal on its sovereign debt. To the extent a strategy focuses on particular countries, regions, industries, sectors or types of investment from time to time, it may be subject to greater risks of adverse developments in such areas of focus than a strategy that invests in a wider variety of countries, regions, industries, sectors or investments. China may be subject to considerable degrees of economic, political and social instability. Investments in securities of Chinese issuers involve risks that are specific to China, including certain legal, regulatory, political and economic risks.

The managers' **environmental, social and governance (ESG) strategies** may limit the types and number of investments available and, as a result, may forgo favorable market opportunities or underperform strategies that are not subject to such criteria. There is no guarantee that the strategy's ESG directives will be successful or will result in better performance.

Any companies and/or case studies referenced herein are used solely for illustrative purposes; any investment may or may not be currently held by any portfolio advised by Franklin Templeton. The information provided is not a recommendation or individual investment advice for any particular security, strategy, or investment product and is not an indication of the trading intent of any Franklin Templeton managed portfolio.

IMPORTANT LEGAL INFORMATION

This material is intended to be of general interest only and should not be construed as individual investment advice or a recommendation or solicitation to buy, sell or hold any security or to adopt any investment strategy. It does not constitute legal or tax advice. This material may not be reproduced, distributed or published without prior written permission from Franklin Templeton.

The views expressed are those of the investment manager and the comments, opinions and analyses are rendered as of the publication date and may change without notice. The underlying assumptions and these views are subject to change based on market and other conditions and may differ from other portfolio managers or of the firm as a whole. The information provided in this material is not intended as a complete analysis of every material fact regarding any country, region or market. There is no assurance that any prediction, projection or forecast on the economy, stock market, bond market or the economic trends of the markets will be realized. The value of investments and the income from them can go down as well as up and you may not get back the full amount that you invested. **Past performance is not necessarily indicative nor a guarantee of future performance.** All investments involve risks, including possible loss of principal.

Any research and analysis contained in this material has been procured by Franklin Templeton for its own purposes and may be acted upon in that connection and, as such, is provided to you incidentally. Data from third-party sources may have been used in the preparation of this material and Franklin Templeton ("FT") has not independently verified, validated or audited such data. Although information has been obtained from sources that Franklin Templeton believes to be reliable, no guarantee can be given as to its accuracy and such information may be incomplete or condensed and may be subject to change at any time without notice. The mention of any individual securities should neither constitute nor be construed as a recommendation to purchase, hold or sell any securities, and the information provided regarding such individual securities (if any) is not a sufficient basis upon which to make an investment decision. FT accepts no liability whatsoever for any loss arising from use of this information and reliance upon the comments, opinions and analyses in the material is at the sole discretion of the user.

Products, services and information may not be available in all jurisdictions and are offered outside the U.S. by other FT affiliates and/or their distributors as local laws and regulation permits. Please consult your own financial professional or Franklin Templeton institutional contact for further information on availability of products and services in your jurisdiction.

Issued in the U.S. by Franklin Distributors, LLC, One Franklin Parkway, San Mateo, California 94403-1906, (800) DIAL BEN/342-5236, franklintempleton.com—Franklin Distributors, LLC, member FINRA/SIPC, is the principal distributor of Franklin Templeton U.S. registered products, which are not FDIC insured; may lose value; and are not bank guaranteed and are available only in jurisdictions where an offer or solicitation of such products is permitted under applicable laws and regulation.

Canada: Issued by Franklin Templeton Investments Corp., 200 King Street West, Suite 1500 Toronto, ON, M5H3T4, Fax: (416) 364-1163, (800) 387-0830, www.franklintempleton.ca.

Offshore Americas: In the U.S., this publication is made available only to financial intermediaries by Franklin Distributors, LLC, member FINRA/SIPC, 100 Fountain Parkway, St. Petersburg, Florida 33716. Tel: (800) 239-3894 (USA Toll-Free), (877) 389-0076 (Canada Toll-Free), and Fax: (727) 299-8736. Investments are not FDIC insured; may lose value; and are not bank guaranteed. Distribution outside the U.S. may be made by Franklin Templeton International Services, S.à r.l. (FTIS) or other sub-distributors, intermediaries, dealers or professional investors that have been engaged by FTIS to distribute shares of Franklin Templeton funds in certain jurisdictions. This is not an offer to sell or a solicitation of an offer to purchase securities in any jurisdiction where it would be illegal to do so.

Issued in Europe by: Franklin Templeton International Services S.à r.l.—Supervised by the *Commission de Surveillance du Secteur Financier*—8A, rue Albert Borschette, L-1246 Luxembourg. Tel: +352-46 66 67-1, Fax: +352-46 66 76. **Poland:** Issued by Templeton Asset Management (Poland) TFI S.A.; Rondo ONZ 1; 00-124 Warsaw. **South Africa:** Issued by Franklin Templeton Investments SA (PTY) Ltd, which is an authorized Financial Services Provider. Tel: +27 (21) 831 7400, Fax: +27 (21) 831 7422. **Switzerland:** Issued by Franklin Templeton Switzerland Ltd, Stockerstrasse 38, CH-8002 Zurich. **United Arab Emirates:** Issued by Franklin Templeton Investments (ME) Limited, authorized and regulated by the Dubai Financial Services Authority. **Dubai office:** Franklin Templeton, The Gate, East Wing, Level 2, Dubai International Financial Centre, P.O. Box 506613, Dubai, U.A.E. Tel: +9714-4284100, Fax: +9714-4284140. **UK**: Issued by Franklin Templeton Investment Management Limited (FTIML), registered office: Cannon Place, 78 Cannon Street, London EC4N 6HL Tel: +44 (0)20 7073 8500. Authorized and regulated in the United Kingdom by the Financial Conduct Authority.

Australia: Issued by Franklin Templeton Australia Limited (ABN 76 004 835 849) (Australian Financial Services License Holder No. 240827), Level 47, 120 Collins Street, Melbourne, Victoria 3000. Hong Kong: Issued by Franklin Templeton Investments (Asia) Limited, 17/F, Chater House, 8 Connaught Road Central, Hong Kong. Japan: Issued by Franklin Templeton Japan Co., Ltd., Shin-Marunouchi Building, 1-5-1 Marunouchi Chiyoda-ku, Tokyo 100-6536, registered in Japan as a Financial Instruments Business Operator [Registered No. The Director of Kanto Local Finance Bureau (Financial Instruments Business Operator), No. 417]. Korea: Issued by Franklin Templeton Investment Advisors Korea Co., Ltd. 3rd fl., CCMM Building, 101 Yeouigongwon-ro, Yeongdeungpo-gu, Seoul Korea 07241. Malaysia: Issued by Franklin Templeton Asset Management (Malaysia) Sdn. Bhd. & Franklin Templeton GSC Asset Management Sdn. Bhd. This document has not been reviewed by Securities Commission Malaysia. Singapore: Issued by Templeton Asset Management Ltd. Registration No. (UEN) 199205211E, 7 Temasek Boulevard, #38-03 Suntec Tower One, 038987, Singapore.

Please visit www.franklinresources.com to be directed to your local Franklin Templeton website.

CFA® and Chartered Financial Analyst® are trademarks owned by CFA Institute.

